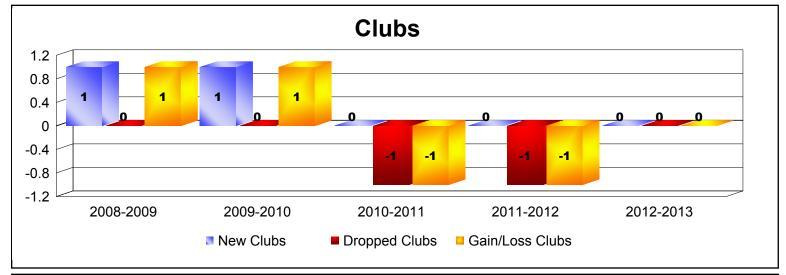
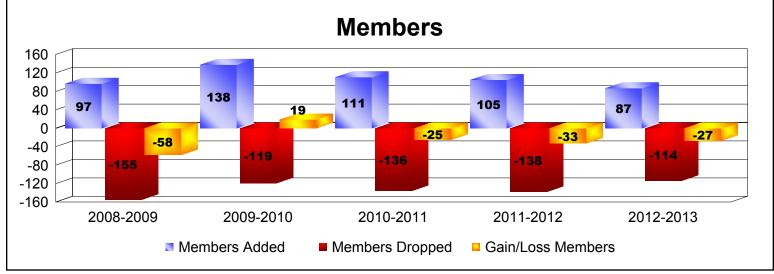
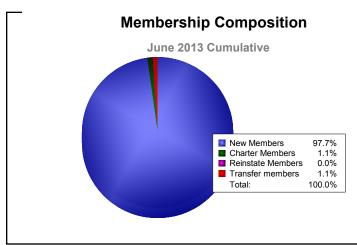
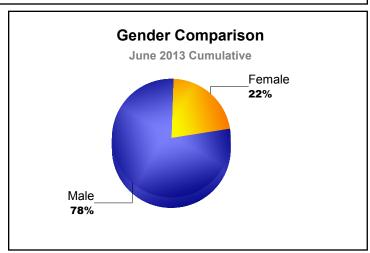
District 5M 4 As of June 2013 Cumulative

Year	New Clubs	Dropped Clubs	Gain/ Loss Clubs	New Members	Charter Members	Reinstate Members	Transfer Members	Total Member Added	Total Members Dropped	Gain/ Loss Members
2008-2009	1	0	1	74	21	0	2	97	-155	-58
2009-2010	1	0	1	112	20	0	6	138	-119	19
2010-2011	0	-1	-1	107	0	3	1	111	-136	-25
2011-2012	0	-1	-1	90	0	8	7	105	-138	-33
2012-2013	0	0	0	85	1	0	1	87	-114	-27
Average	0	0	0	94	8	2	3	108	-132	-25









MBR0065 Page 1 of 1 9/12/2013 11:21:14AM